New ways of interacting with mobile devices



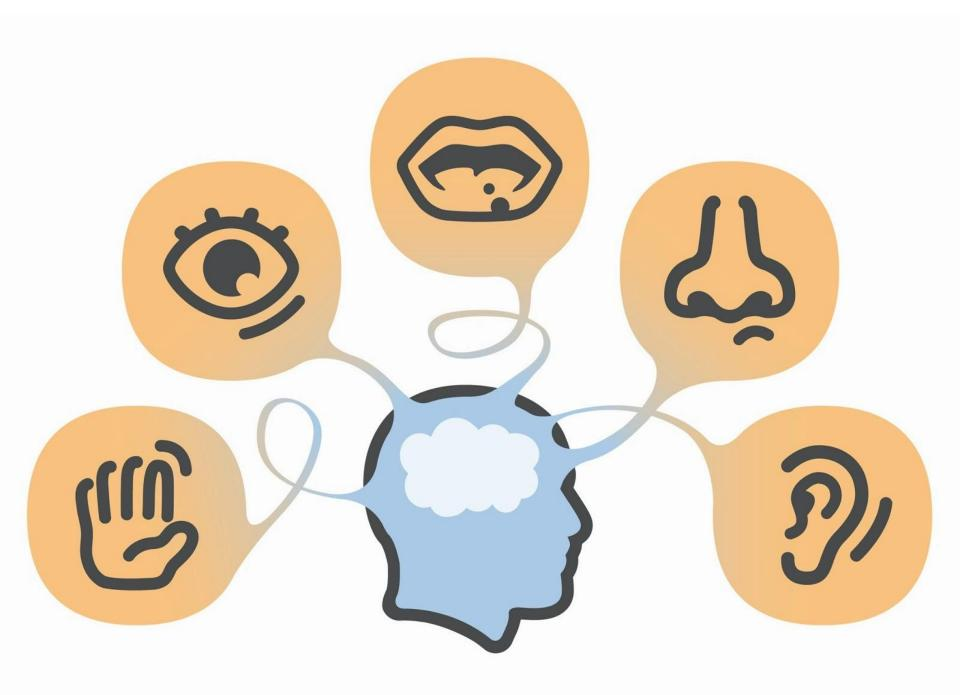
Stephen Brewster

Glasgow Interactive Systems Section School of Computing Science University of Glasgow

stephen.brewster@glasgow.ac.uk



April, 2017



Multimodal interaction

Key area of work is *Multimodality*

More human way to work

Not everyone has all senses

May not always be available all of the time

No one sense can do everything on its own

New interactions using multiple senses and control capabilities



Research areas

Novel multimodal interaction techniques

Touchscreen and mobile user interfaces

Improving the usability and user experience

In-car UIs

Interaction with TV, VR

User interfaces for cameraphones and digital cameras

- Accessibility
 - Blind users and visualisation, Older adults, navigation, mobility
 - Multimodal home care

Mobile health apps / sports performance apps



Modalities

Non-speech audio

Earcons, 3D sound, sonification, Musicons

Computer haptics

Force-feedback, pressure input, temperature output

Tactile (vibrotactile and pin arrays)

Ultrasound haptics

Gestural interaction

On-screen, in-air, multi-touch, capacitive sensing Smell



Overview of talk

Motivation

Interaction issues with touchscreens Multimodal solutions

Novel modalities for user interfaces

Haptics: Pressure for input, thermal displays Non-speech audio for output

Examples from our research



Touchscreens

Wide application of touchscreens

Phones, tablets, TV remotes,

Larger display area, direct interaction with finger, more flexible use of device, no need for physical keyboard

Touchscreens lose important tactile features Smooth

More errors on input

'Feel' is poor







THE NEW 3310



Touchscreens

Wide application of touchscreens

Phones, tablets, TV remotes,

Larger display area, direct interaction with finger, more flexible use of device, no need for physical keyboard

Touchscreens lose important tactile features Smooth

More errors on input

'Feel' is poor





Touchscreens

Touchscreen input finger Buttons are small Input difficult and error prone Requires much visual attention Two hands 'Fat finger' problem



User experience can be worse than physical controls

These kinds of issues now affecting cars ...



Solutions?

Need to develop new interaction techniques that enhance device usability in real contexts of use

Novel forms of multimodal input and output

Haptics Pressure input Thermal displays Non-speech audio 3D sound



HAPTICS – PRESSURE INPUT

Pressure/isometric force input

- Little studied in HCI, but a rich source of input and control
 - Musical instruments
 - Drawing (graphics tablet), holding / grasping
- Can we uses pressure as another input mechanism?
- No need for spatial positioning of finger
 - Easy to do 'eyes free'
 - Can use the z-axis
 - Does not require change of grip, allows interaction while gripping



Apple 3D Touch





Pressure


Pressure sensing does not require manipulation of angle of the device

Unlike accelerometers or gyroscopes for tilt control

Pressure can be distributed over a large area meaning it can be accessed using multiple postures







Hardware

Many types

We (mostly) use force sensing resistors Thin Flexible Cheap



Pressure keyboard



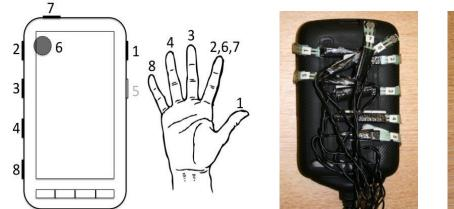


Grip and grasp

Can we use the way we grip a device to control it?

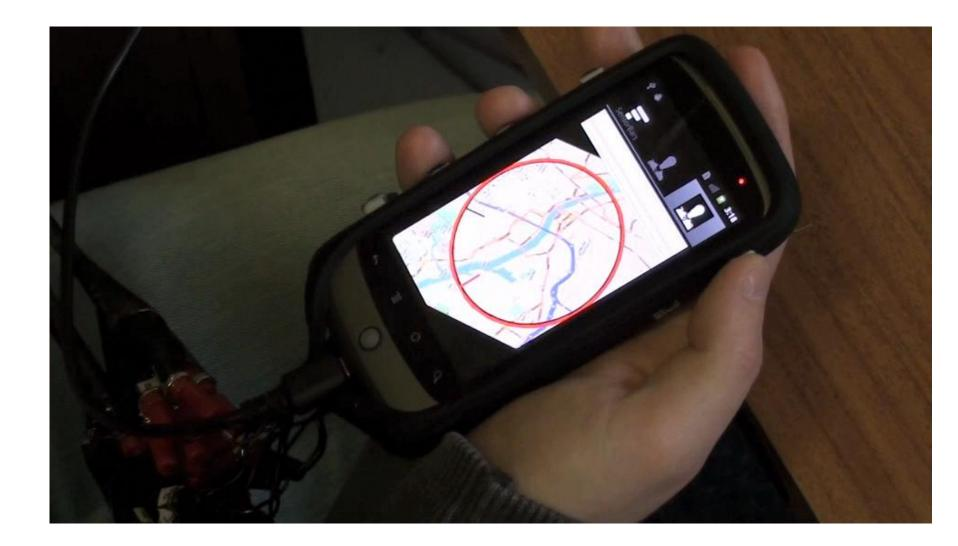
- Can we use this for interaction?
- Make a two-handed interaction into a one handed version













Grip results

Compared rotate and zoom

Pinch/rotate using multitouch and 2 hands Grip

One handed grip equal to or better than traditional method

Less time hunting for small buttons

No finger occlusions

No 'fat finger' problem

Also works well when walking



Squeezing devices very effective for input

HAPTICS - BIMANUAL PRESSURE INTERACTION

Pressure for two-handed input

Bimanual interaction with objects very common Kinematic Chain - Guiard

Non-dominant hand supporting device

- Cannot move
- But could provide pressure input

Dominant hand doing the interaction



Simple hardware additions



Bi-manual input

Can users operate pressure input without having a negative effect on dominant hand interactions?


Targeting

How accurately can users a provide two-handed combination of pressure and touch input


Maintaining

How accurately can users maintain different levels of pressure during a bimanual interaction











Results

- Low impact on dominant hand accuracy
- Pressure accuracy high across all conditions
- Accurately select targets by both applying and releasing pressure
- Maintain pressure more accurately as the target pressure increases
- More complex dominant hand interactions
- ✓ Non-dominant hand pressure works very well



FineTuner





HAPTICS - TACTILE FEEDBACK

Design of Tactons

Tactons are tactile messages that can be used to communicate non-visually

- Encode information using parameters of cutaneous perception
 - Waveform
 - Duration/rhythm
 - **Body location**



Tactile button feedback

Touchscreen phones have no tactile feedback for buttons

More errors typing text and numbers

Compared performance of real buttons to touchscreen, to touchscreen+tactile

In lab and on Glasgow subway

Touchscreen+tactile as good as real buttons

Touchscreen alone was poor





Tactile feedback for typing

Previous studies showed adding tactile feedback to touchscreen typing increases performance

Can we use the tactile feedback to communicate more? Ambient display

Change the feel of buttons based on external factor

Arrival of email, proximity of friend

Roughness and duration

Duration indicated proximity

Roughness indicated friend or family

Users could identify meaning while typing very accurately



HAPTICS - THERMAL FEEDBACK

Temperature Based Interaction

- Temperature an unused part of touch feedback It is always present Humans are very sensitive to temperature
- Can we use it for communication? Very strong emotional response to temperature Key technique for determining material properties Children's hotter/colder game

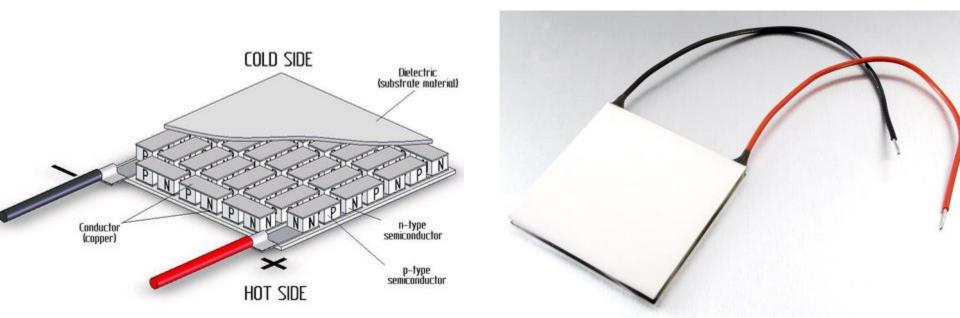


Alternative to vibration?

Temperature hardware

Peltier heat pumps

Elements that can be heated or cooled rapidly Standard components, low cost



Temperature

Peltier device

4 heat pumps (2 pairs of hot and cold) Can be mobile or desk based

Ran a detailed series of psychophysical studies to investigate ranges of temperatures that should be used

Also tested these mobile to see more real-world effects







Indoor mobile thermal study








Effects of changing environment

Front of School

Back of School





Design Recommendations

Palm is most sensitive but wrist and arm are acceptable Stimulus intensities should be at least 3°C to guarantee detection but 6°C at most for cooling and <6°C for warming to ensure comfort

Both warm and cool stimuli are detectable and comfortable but cool stimuli are preferred

Cool detected fastest

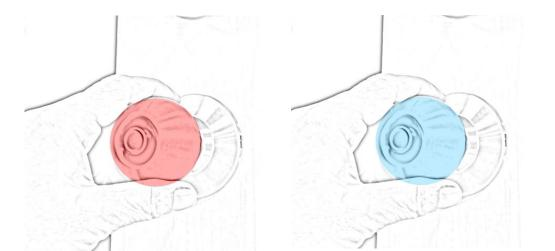
Moderate rate of change (2-3°C/sec) provide good saliency but lower rate of change required for high intensity stimuli



Subjective interpretations

How do people map thermal feedback to interaction? Social media activity (recent/old) Presence (here/away) Restaurant recommendations (good/bad)

22°C to 38°C in 2°C intervals





Subjective interpretations

Lots of commonality in people's responses Warmth = More recent activity

Warmth = More recently present

Cold = not present, very hot = busy, do not disturb

Warmth = Better restaurant experience

Rating	******	******	****	****	****
Temp	25°C	27.5°C	30°C	32.5°C	35°C



Thermal emotion


- Leverage inherent associations of temperature and emotion
- "warm and loving", "cold and distant"



Emotional Signals

Emotions commonly placed within a two-dimensional model Measured in terms of valence (emotional pleasantness, horizontal axis)

and arousal (physiological activation, vertical axis)



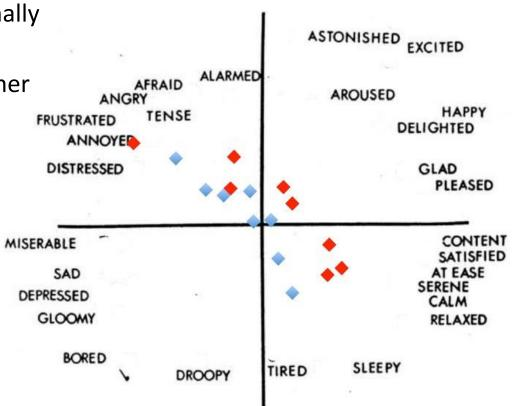


Emotional Signals

Assessed emotional aspects of thermal (and multimodal) feedback

Warmth indicates positive emotion, cool = negative emotion

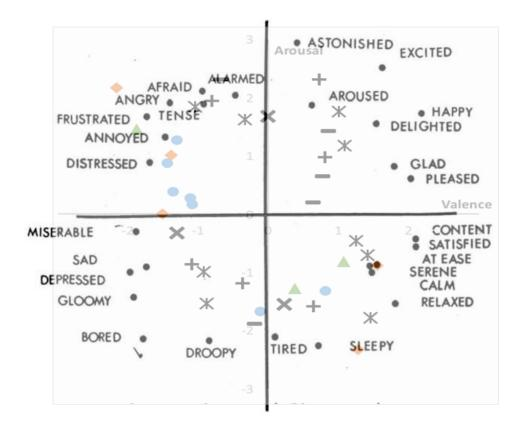
Larger and/or faster temperature changes were more emotionally negative (e.g., anger, fear) Smaller/slower changes calmer and positive (calm, relaxed)





Multimodal signals

Thermal, audio, visual combinations





AUDIO FEEDBACK

Non-speech audio feedback

Music, structured sound, sound effects, natural sound Why non-speech sound?

Icons vs text, non-speech vs speech

Good for rapid non-visual feedback

Trends, highly structured information

Earcons

Structured non-speech sounds


Change pitch, timbre, rhythm, volume, location to encode information



3D audio interaction

Need to increase the audio display space

- Deliver more information
- Quickly use up display space
- 3D audio
 - Provides larger display area
 - Monitor more sound sources
 - Non-individualised HRTFs, headphones
 - Planar sound (2D)
- 'Audio windows'





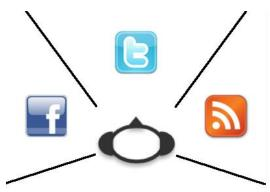
Each application gets its own part of the audio space

AudioFeeds

Mobile application for monitoring activity in social media

- Monitoring state of feeds
- Spotting peaks of activity in one feed
- Twitter, FaceBook, RSS
- Spatialized sound
 - Placed each type of activity in different location
 - Each type had different sound
 - Within that different actions have related sounds

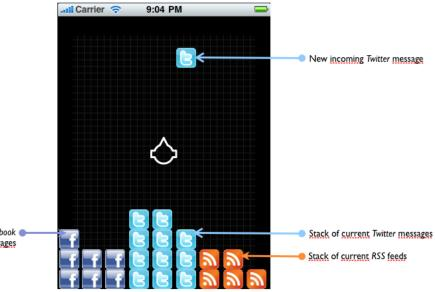




AudioFeeds

Users able to monitor feeds and maintain overview Even with complex soundscapes When mobile

		I Carrie		
FaceBook (water)	Twitter (birds)	RSS (abstract instruments)		
Inbox msg (splash)	Friend feed (chirp)	CNN (digeridoo)		
News feed (bubbles)	Direct msg (crow)	BBC (zither)		
Notification (pouring)	Reference (junglefowl)	TechCrunch (wind chime)		
Friend request (drops)	Hashtag (canary)	Uni News (pan flute)	Stack of current Facebook messages	f f f
				ff



Pulse: an auditory display to present a social vibe

Presenting 'vibe' or 'pulse' of an area while you move through it

- 'Play' geo-located tweets
- Sonification

Presented around the user in 3D sound

- Message volume (water splashes)
- Message density (flow rate of river)
- Topic diversity (bubbling sound)
- Tested in lab and in Edinburgh during the festival



Effective at giving awareness



LEVITATION


Levitate project




New project combining

- Ultrasound haptics
- Parametric audio
- Levitation
- Projection

Create dynamic multimodal 3D surfaces











Conclusions

Touchscreens can limit our interactions Interactions not optimised to users' capabilities Multimodal interactions allow us to more of the capabilities our users have Haptics / touch

Non-speech audio

Pressure input

Pressure can use the z dimension of the device One finger, multi-finger, bi-manual



Conclusions

Thermal output

- Thermal gives rich new output options
- Non-speech audio
 - Spatial sound allows for low attention interactions

Multimodal interaction techniques provide new opportunities and applications



New ways of interacting with mobile devices



Stephen Brewster

mig.dcs.gla.ac.uk stephen.brewster@glasgow.ac.uk

April 2017

